

Low-Emissions Vehicle Purchasing Guidance

TABLE OF CONTENTS:

- 2 Overview
- 4 Vehicle Types & Impacts
- 8 Funding Resources
- **14** Recommended Vehicles
- **24** Purchasing Process
- 26 Policies & Forms
- 27 Additional Resources
- **33** Appendix I: Global Warming Potential (GWP) of EVs
- **39** Appendix II: EV Selection Quick Guide

OVERVIEW

How to Use this Guide:

This guide is intended to be an easy-to-use document that provides purchasers considering electric vehicles with:

- A general understanding of the concepts and benefits of purchasing low- or zero- emission vehicles
- Resources for funding
- Recommended vehicle options (including alternatives for vehicle classes whose needs are not currently met by the available low- or zero-emissions vehicles available)
- An overview of the purchasing process at Penn
- Information on infrastructure and other support


Penn's *Climate and Sustainability Action Plan (CSAP)* represents a vision for the University's sustainable future. This guide was authored during Penn's transition from the *CSAP 3.0* term (FY20-FY24) to the *CSAP 4.0* term (FY25-FY29). Included in *CSAP 4.0* is a goal to optimize Penn's fleet towards zero-emission vehicles.

These vehicles are not only beneficial in that they reduce our carbon footprint, but they also reduce the negative impact air pollution has on human health, which can lead to conditions like asthma and lung cancer. The <u>American Lung Association</u> gave Philadelphia a "failing" grade for its annual particle pollution levels, showing that there is a lot of room for improvement when it comes to our air pollution. One of the main contributors to Philadelphia's polluted air is local emissions, which Penn's vehicles contribute to.

Recognizing the social and environmental impacts of University vehicles is particularly important given the environmental inequity that exists in the communities surrounding Penn's main campus. Philadelphia's poor air quality also impacts the University, both in maintenance costs and impacts to the health of faculty and staff.

The two main vehicle types emphasized in this guide are battery electric vehicles (BEVs) and plugin hybrid electric vehicles (PHEVs). When possible, preference should be given to BEVs due to their greater ability to contribute to Penn's goal of carbon neutrality by 2042.

In the AASHE (Association of Advancement of Sustainability in Higher Education) 2021 Sustainable Campus Index, Penn ranked 7th as a top performer in transportation. In FY22, Penn Transportation purchased four Ford electric passenger vans for the first time. A year later, in FY23, two more electric passenger vans were added to the fleet. Each van will eliminate at least 13 MTCDE (metric tons of carbon dioxide equivalents) per year, reducing 78 MTCDE or more annually. Building off that, more Penn departments purchased electric vehicles in FY23, including electric carts and passenger vehicles. These are great achievements in addressing the carbon footprint of our campus fleets, but Penn hopes this guide will help further those efforts. For any questions about the information within this document, please contact the Penn Sustainability Office at <u>sustainability@upenn.edu</u>.



INTRODUCTION

The 2024 Low-Emissions Vehicle Purchasing Guidance is a tool to help Penn fleet managers integrate low-emission vehicles into their fleets. This initiative aligns with the University's *CSAP 4.0* commitment to optimize the campus

fleet towards zero-emission vehicles. By curbing the environmental impact of Penn's fleet, we improve our pursuit of a sustainable campus environment.

The 2024 update of the Low-Emissions Vehicle Purchasing Guidance features these three important sections:

- 1. **Updated Funding Resources:** Recognizing that funding is often a pivotal obstacle in the path toward low-emission vehicle acquisition, we have updated the funding resources section. This section provides pertinent details such as available amounts of funds, eligible vehicles, and application deadlines.
- 2. **IRS Tax Credits:** Many electric and hybrid vehicles are eligible for IRS tax credits in FY25, some qualifying for up to \$7,500. In a continuation from last year, the Driving Pennsylvania Forward and Alternative Fuels Incentive Grant (AFIG) initiatives continue to raise state-level financial support for the adoption of low-emission vehicles alongside programs designed to bolster EV charging infrastructure.
- 3. **Recommended Vehicles with IRS Eligibility:** This section includes a selection of new vehicles that are eligible for IRS tax credits. This update will aid departments and centers in their integration of low-emission vehicles into their fleet.

The 2024 Low-Emissions Vehicle Purchasing Guidance continues to catalyze the low-emission vehicle transition at Penn. Guided by the principles of *CSAP 3.0* and *4.0*, this document embodies the University's commitment to a greener, more sustainable future.

For detailed information and resources, please refer to the following guidance.

VEHICLE TYPES AND IMPACTS

Electric vehicles generally fall under the following four categories:

- **Battery Electric Vehicles** (BEVs) powered by electric motors and are offered in a wide range of vehicle types for both short- and long-distance travel
- Low Speed Vehicles (LSVs) lightweight vehicles powered by an electric motor with a maximum speed of 25 mph

- **Plug-In Hybrid Vehicles** (PHEVs) have both an electric motor and a gasoline motor to benefit from both fuel types; these are ideal when charging availability is limited or uncertain
- Fuel Cell Electric Vehicle (FCEV) powered by hydrogen and emit only water vapor and warm air







Ford Focus, Battery Electric Model (BEV)

Columbia Electric Utilitruck (LSV)

Chrysler Pacifica, Plugin Hybrid Model (PHEV)



Hydrogen Powered Street Sweeper (FCEV)

5

Internal combustion engine vehicles (ICEVs) cover all vehicles that are powered by combustion, most commonly by burning gasoline or diesel. Alternative fuel vehicles (AFVs) are a subset of ICEVs that are powered by fuel sources like compressed natural gas.

In some cases, the utility of a vehicle may not be able to be fulfilled by the current selection of EVs available. However, lower emissions options may be available and should be considered.

Achieving Penn's CSAP Goals

Both *CSAP 3.0* and *4.0* expand upon previous *CSAPs* to reduce Penn's emissions. The main goals outlined in *CSAP 3.0* regarding Penn's campus fleets are as follows:

- Achieve carbon neutrality by 2042
- Encourage purchasing of low- or zero- emissions vehicles
- Increase the number of electric vehicle charging stations as demand requires

CSAP 4.0 identifies ways to build upon the goals from the previous CSAP:

- Facilitate an increase in commuter trips to Penn made by non-single occupancy vehicles
- Make data-informed recommendations to continue to optimize sustainable options in Penn's parking infrastructure

• Facilitate an optimization of Penn's fleet towards zero-emission vehicles

This guide aims to address these goals by providing a comprehensive set of resources and recommendations for purchasing and funding vehicles.

When possible, **preference should be given to battery electric vehicles** (BEVs) because of their greater ability to contribute to Penn's carbon neutrality goal. Research shows that the emissions associated with the lifecycle of BEVs are significantly less than their gas or diesel ICEV counterparts. This is especially true considering the energy makeup of Philadelphia's electrical grid combined with increases in renewable energy sources from the electrical grid and through Penn's Power Purchase Agreement.

For more information on the global warming potential (GWP) of EVs see **Appendix I: Global Warming Potential (GWP) of EVs**.

Lifecycle Cost

In addition to reduced emissions, one of the major benefits of incorporating EVs into Penn's fleets is the **lowered cost of maintenance over time**. EVs cost less on average to keep running than ICEVs because they don't need regular oil changes and have fewer moving parts that need to be maintained or replaced. According to a <u>2020 report conducted by Consumer Reports</u>, the lifetime average maintenance cost per mile for EVs, both battery and hybrid, is half that of ICEVs. Battery electric vehicles and plugin hybrid electric vehicles have a lifetime (defined as 200,000 miles) average maintenance cost of about \$0.03/mile, whereas ICEVs cost about \$0.06/mile.

The cost to power EVs is also lower than it is for ICEVs. According to the <u>National Resources Defense Council</u>, EV drivers spend 60% less each year on fuel costs than those driving gas-powered vehicles. Contributing to these savings, electric vehicles can charge overnight when electricity rates are lower, which can lead to <u>savings of 30%</u> on that charge. For more information, see **Additional Resources: FAQ**.



There are **federal tax credits worth up to \$7,500** available to nonprofit educational institutions via the <u>Commercial Clean Vehicle credit</u>. This and additional rebates/incentives for fleet replacement and EV charger installation can be found in the table under **Funding Resources**. Purchasing via the <u>Climate Mayors EV Purchasing Collaborative</u> provides further financial and infrastructure resources. For more information on the Collaborative, see the **Purchasing Process** section of this guide.

FUNDING RESOURCES

The following information provides various funding options for hybrid and electric vehicles and charging stations. For further assistance in searching for government rebates, grants, and other funding opportunities please contact the Sustainability Office at <u>sustainability@upenn.edu</u>.

Funding Quick Guide

The following table provides a quick overview of funding options available. See below or follow the links for more details.

		FUNDING	GUICK GUIDE		
Federal Prog	rams				
Name	Source	Amount	Vehicle Type	Notes	Contact
IRS Commercial Clean Vehicle Credit	Federal	Up to \$7,500 for vehicles with a gross weight under 14,000 lbs or \$40,000 for all other vehicles	Plug-in EVs that draw significant propulsion from an electric motor with a battery capacity of at least 7 kilowatt hours (if vehicle is under 14,000lbs) or 15 kilowatt hours (if vehicle is over 14,000lbs)	For businesses and tax-exempt organizations	
FTA Grants for Buses and Bus Facilities Competitive Program	Federal	Up to 80% of project costs	Buses / Bus facilities	A competitive grant (check website for most recent information)	
EPA Clean Heavy-Duty Vehicle Program	Federal	Varies	Replace class 6 & 7 heavy-duty vehicles with zero-emissions alternatives	Funding available through 2031 in the form of grants and rebates; <u>View</u> <u>website for latest</u> <u>information on</u> <u>how to claim this</u> <u>credit</u>	
State Program	ms				
Name	Source	Amount	Vehicle Type	Notes	Contact
<u>Alternative</u> <u>Fuels</u>	State	Applicants will be eligible for a	Covers projects that retrofit old	An applicant may submit more	Josh Dziubek,

Incentive Grant Program (AFIG)		maximum grant award across all applications of \$500,000. Individual application awards are still capped at \$300,000	vehicles, purchase new vehicles, purchase charging equipment, and conduct research	than one application; however, no business or business with ownership in common will be awarded more than the maximum applicant award amount (\$500,000) from the program during the fiscal year. The AFIG program will reopen for 2025 in the spring. AFIG has approximately \$5 million in funding available	Energy Program s Office jdziubek @pa.gov
Driving PA Forward: Onroad Rebate Program for Trucks and Buses	State	Diesel and Alternative Fuel Reimbursement Amounts Electric Vehicle Reimbursement Amounts Electric Vehicle with Infrastructure Reimbursement Amounts	Fund rebates for projects that replace or repower single or fleets of 5 or fewer vehicles, which are GVWR-Class 4-8 trucks, port drayage trucks, school buses, shuttle buses, and/or transit buses	As of March 1, 2025, approximately \$1.0 million in uncommitted funds remain available	RA- EPVWMI TIGATIO N@pa.g ov
Driving PA Forward: Clean Diesel Grant Program	State	Reimbursement Chart	Emission reduction technologies include but are not limited to: exhaust controls, engine upgrades, engine and vehicle replacement,	The opening of the federal fiscal years 2023-2024 Pennsylvania State Clean Diesel Grant is delayed, and will open in April 2025. There is approximately \$4.0 million	RA- EPVWMI TIGATIO N@pa.g ov

			idle reduction technologies, aerodynamic technologies	available to award The program is jointly funded by Volkswagen settlement monies and the Diesel Emission Reduction Act, which is disbursed by the U.S. EPA	
Private Progr Name	Source	Amount	Vobicle Type	Notes	Contact
PECO Public Benefit Charging Program Rebate	Private	Incentives are capped at 50% of the cost of equipment, installation, and make ready work for the project	Vehicle Type EV charging infrastructure; Level 2 chargers and Direct Current Fast Chargers (DCFCs) are eligible for rebates.	To receive a rebate, an applicant must be a commercial, industrial, or governmental PECO customer that receives electric service to the project site under PECO Rate GS (General Service), Rate HT (High Tension Power), or Rate PD (Primary Distribution Power), regardless of the retail electric supplier.	
PECO Level 2 <u>Commercial</u> <u>Electric</u> <u>Charging</u> <u>Program</u>	Private	The base rebate amount is calculated as the lesser of \$2,000 per Charging Port or 50% of eligible makeready costs. For projects located in EJAs, we offer an enhanced rebate	Provides rebates for make-ready costs associated with the installation of new qualifying Level 2 EV chargers at sites with non- residential PECO electric service	To receive a rebate, an applicant must be a commercial, industrial, or governmental PECO customer that receives electric service to the project site under PECO Rate GS (General	

calculated as the	Service), Rate HT	
lesser of \$3,000	(High Tension	
per Charging	Power), or Rate	
Port	PD (Primary	
	Distribution	
	Power),	
	regardless of the	
	retail electric	
	supplier.	

Federal Funding

The federal government provides several sources of funding to support purchasing low-emission vehicles and charging infrastructure. As noted earlier, **federal tax credits worth up to \$7,500** for eligible vehicles are available for nonprofit educational institutions via the <u>Commercial Clean</u> <u>Vehicle credit</u>. Federal funding is also available through the <u>Grants for Buses</u> <u>and Bus Facilities Competitive Program</u> and the <u>Clean Heavy-Duty Vehicle</u> <u>Program</u>.

Pennsylvania Commonwealth Funding

The <u>Alternative Fuels Incentive Grant Program</u> (AFIG) is provided through the Pennsylvania Department of Environmental Protection. This competitive grant program provides up to \$5 million in funding to school districts, municipalities, nonprofit organizations, and businesses in Pennsylvania that want to transition to cleaner fuel transportation. Grant application periods run each year, and more information can be found <u>here</u>.

Driving PA Forward is another state-funded opportunity that focuses on promoting better air quality. One incentive offered through this program is the Onroad Trucks & Buses Rebate Program. This program allocated approximately \$30 million over a 5-year period to fund rebates for projects that replace or repower single or fleets of 5 or fewer vehicles, which are GVWR-Class 4-8 trucks, port drayage trucks, school buses, shuttle buses, and/or transit buses. Follow <u>this link</u> to find other grant and rebate opportunities that focus on reducing emissions from diesel engines.

Additional Sources

The **Climate Mayors Electric Vehicle Purchasing Collaborative's leasing options** allow savings to be passed along to your department. For more information regarding purchasing through the Climate Mayors EV Purchasing Collaborative, please refer to the **Purchasing Process** section of this guide or <u>this webpage</u>.

The U.S. Department of Energy has a database of all <u>Federal and State Laws</u> <u>and Incentives</u>. This can be used to look for both federal and Pennsylvania specific incentives by fuel type. The example shown below shows federal incentives for EVs. This tool is useful to see the most up to date information for both funding and laws/regulations regarding alternative fuel vehicles.

Category Search

Jurisdiction	Technology/Fuel		Incentive/Regulation	User	
Federal	Biodiesel		Grants	Commercial	
Alabama	Ethanol		Tax Incentives	Government Entity	
Alaska	Natural Gas		Loans and Leases	Tribal Government	
Arizona	Propane (LPG)		Rebates	Personal Vehicle	
Arkansas	Hydrogen Fuel Cells		Exemptions	Owner or Driver	
California	Vs EVs	-	Time-of-Use Rate	Alternative Fuel	•

SEARCH CLEAR

54 results for: Jurisdiction: US Technology/Fuel: EVs

Search Results 54 la	aws and incentive	S			VIEW ALL	DOWNLOAD CSV
Jurisdiction	\$	Title	\$	Туре		
Federal		Congestion Mitigation and Air Quality (CMAQ) Improvement Program		Incentives		
Federal		State Energy Program (SEP) Funding		Incentives		
Federal		Clean School Bus		Incentives		
Federal		Electric Vehicle (EV) and Fuel Cell Electric Vehicle (FCEV) Manufacturing Loans	;	Incentives		

RECOMMENDED VEHICLES

Below are recommendations for vehicles that are sustainable alternatives by type/utility. The majority of the vehicles eligible for IRS tax credits are 2024 models, but it is important to note that there are some 2022 and 2023 models still eligible. For a complete list of IRS credit eligible vehicles, use <u>this link</u>. Because this market is constantly expanding, referring to the U.S. Department of Energy's <u>database</u> of hybrids and federally recognized alternative fuel vehicles is recommended.

Please note that the **prices listed are estimates** – actual prices may vary depending on the vehicle's specifications/availability. Penn Procurement Services recommends working directly with a dealership to obtain the best prices.

Sourcewell/the Climate Mayors EV Purchasing Collaborative updates its offerings frequently, so it is best to check the <u>Offerings Page</u> of their website for the most up to date information.

In addition to these recommendations, please view Appendix I for a checklist of questions to consider and a framework for cost analysis between gas and electric powered vehicles.

Terminology:

- E-Assist Bike Bicycles with built in electric motors
- BEV Battery Electric Vehicle
- PHEV Plugin Hybrid Electric Vehicle
- FCEV Fuel Cell Electric Vehicle (hydrogen cell)
- ICEV Internal Combustion Engine Vehicle

	E-AS	SSIST BIO	CYCLES/M	OTORCYCLES		
Vehicle	Image	Fuel Type	Est. Price	Notes	IRS Eligibility for the vehicles purchased in 2024 or after	IRS Eligibility for the vehicles purchased in 2023 or before

<u>Fuji E-</u> <u>Crosstown</u>		E- Assist Bike	\$1,399	Battery: Fuji Power Pack 468Wh w/ 2A charger		
<u>Fuji E-</u> <u>Traverse 2.1</u> <u>ST</u>		E- Assist Bike	\$1,399	Battery: Fuji Power Pack 417Wh w/ 2A charger		
<u>Jetson</u> <u>Journey</u> <u>Electric</u> <u>Cruiser Bike</u>		E- Assist Bike	\$1,299	Battery: 36V, 8.7Ah Lithium Ion		
RadWagon <u>5 Electric</u> Cargo Bike		E- Assist Bike	\$2,399	Battery: 750W		
		LOW	SPEED VEI	HICLES		
Vehicle	Image	LOW S Fuel type	SPEED VEI Est. Price	HICLES	IRS Eligibility for the vehicles purchased in 2024 or after	IRS Eligibility for the vehicles purchased in 2023 or before
<u>Columbia</u> <u>Utilitruck</u>	Image	Fuel type BEV	Est. Price \$15,389		Eligibility for the vehicles purchased in 2024 or	Eligibility for the vehicles purchased in 2023 or
Columbia	Image	Fuel type	Est. Price	Notes <u>Product</u>	Eligibility for the vehicles purchased in 2024 or	Eligibility for the vehicles purchased in 2023 or

	LIGH	HT-DUTY	/PASSENG	ER VEHICLES		
Vehicle	lmage	Fuel type	Est. Price	Notes	IRS Eligibility for the vehicles purchased in 2024 or after	IRS Eligibility for the vehicles purchased in 2023 or before
2022/2023 Chevrolet Bolt EUV SUV		BEV	\$30,958	\$7,500 total IRS credit amount		2022 & 2023 Models
2022/2023 Chevrolet Bolt EV		BEV	\$28,600	\$7,500 total IRS credit amount		2022 & 2023 models
<u>2024 Nissan</u> <u>Leaf</u>		BEV	\$28,140	<u>Product</u> <u>details;</u> \$3,750 total IRS credit amount	2024 model	
2024 Chevrolet Blazer EV		BEV	\$53,200	Product details: \$7,500 total IRS credit amount	2024 model	
2024 Ford Escape Plug-In Hybrid		PHEV	\$40,500	<u>Product</u> <u>details;</u> \$3,750 total IRS credit amount	2024 model	
<u>2024 Honda</u> <u>Prolouge</u>		BEV	\$47,400	<u>Product</u> <u>details;</u> \$7,500 total IRS credit amount	2024 model	
<u>2022/24</u> <u>Jeep Grand</u> <u>Cherokee</u> <u>4xe</u>		PHEV	\$60,490	<u>Product</u> <u>details;</u> \$3,750 total IRS credit amount	2024 model	2022 & 2023 models

202 (D' '					2024	
<u>2024 Rivian</u>		BEV	\$79,400	<u>Product</u>	2024	
<u>R1S Dual</u>				<u>details;</u>	model	
<u>Standard</u>				\$3,750 total		
				credit		
				amount		
2024 Tesla		BEV	\$29,990	Product	2024	
Model 3			<i>+,</i>	details;	model	
				\$7,500	moder	
				total IRS		
				credit		
				amount		
<u>2023/2024</u>		BEV	\$46,300	<u>Product</u>	2024	2023 model
<u>Volkswage</u>				<u>details;</u>	model	
<u>n ID.4 Pro</u>				\$7,500		
				total IRS		
				credit		
				amount		
2023/2024		BEV	\$39,735	Product	2024	2023 model
		DEV	<i>Ъ29,735</i>			2023 1100001
<u>Volkswage</u>				<u>details;</u>	model	
<u>n ID.4</u>				\$7,500		
<u>Electric</u>				total IRS		
<u>SUV</u>				credit		
				amount		
<u>2024 Acura</u>		BEV	\$68,500	Product	2024	
ZDX			. ,	details;	model	
				\$7,500		
				total IRS		
				credit		
			+======	amount		
<u>2024 Kia</u>		PHEV	\$39,590	<u>Product</u>		
<u>Sportage</u>				<u>details</u> ; \$0		
<u>Plug-In</u>				total IRS		
<u>Hybrid</u>				credit		
				amount		
2024		BEV	\$32,675	Product		
<u>Hyundai</u>			,,	details; \$0		
<u>Kona</u>	S 8			total IRS		
Electric				credit		
<u>SUV</u>			¢ = = 10 =	amount	000 í	
2024		BEV	\$57,195	Product	2024	
<u>Cadillac</u>				<u>details;</u>	model	
<u>LYRIQ</u>				\$7,500		
				total IRS		
				credit		
				amount		
L			[

2024 Toyota Highlander Hybrid		PHEV	\$40,970	<u>Product</u> <u>details;</u> \$0 total IRS credit amount		
		PAS	SENGER V	ANS		
Vehicle	Image	Fuel type	Est. Price	Notes	IRS Eligibility for the vehicles purchased in 2024 or after	IRS Eligibility for the vehicles purchased in 2023 or before
2022/2024 Chrysler Pacifica Hybrid		PHEV	\$51,250	<u>Product</u> <u>details;</u> \$7,500 total IRS credit amount	2024 model	2022 & 2023 models
<u>2023</u> <u>Mercedes-</u> <u>Benz Metris</u> <u>Passenger</u> <u>Van</u>		ICEV	\$43,600	<u>Product</u> <u>details;</u> \$0 total IRS credit amount		
<u>2024</u> <u>Mercedes-</u> <u>Benz e-</u> <u>Sprinte</u> r		BEV	\$71,886	<u>Product</u> <u>details</u> ; \$0 total IRS credit amount		
<u>2022 Ford</u> <u>Forest River</u> <u>Van E-</u> <u>Transit</u>		BEV	<u>Contact</u> for pricing options	<u>Product</u> <u>details;</u> \$0 total IRS credit amount		
		С	ARGO VAI	NS		
Vehicle	Image	Fuel type	Est. Price	Notes	IRS Eligibility for the vehicles purchased in 2024 or after	IRS Eligibility for the vehicles purchased in 2023 or before

2022/2023		BEV	\$45,995	Available		2022/2023
Ford E-			. ,	through		models
<u>Transit</u>	A STATE OF A			<u>Sourcewell;</u>		
				<u>Product</u>		
	· · · · ·			<u>details;</u>		
				\$3,750 total		
				IRS credit		
2024		ICEV	\$44,405	amount <u>Product</u>		
<u>Dodge Ram</u>		ICEV	<i>ъ</i> 44,403	<u>details</u> ; \$0		
ProMaster				total IRS		
<u> </u>				credit		
				amount		
2024		BEV	\$62,725	Product		
<u>BrightDrop</u>				<u>details</u> ; \$0		
<u>Zevo 600</u>				total IRS		
<u>Electric Van</u>				credit		
				amount		
2024 Ford	,	ICEV	\$46,890	<u>Product</u>		
<u>Transit</u>				<u>details</u> ; \$0		
				total IRS		
				credit		
				amount		
1						
		PIC		CKS		
		PIC		CKS	IRS	IRS
		PI		CKS	Eligibility	Eligibility
Vakisla	lucase	Pic Fuel	CKUP TRU		Eligibility for the	Eligibility for the
Vehicle	Image			CKS Notes	Eligibility for the vehicles	Eligibility for the vehicles
Vehicle	Image	Fuel	Est.		Eligibility for the vehicles purchased	Eligibility for the vehicles purchased
Vehicle	Image	Fuel	Est.		Eligibility for the vehicles purchased in 2024 or	Eligibility for the vehicles purchased in 2023 or
Vehicle 2022/2024	Image	Fuel	Est. Price		Eligibility for the vehicles purchased	Eligibility for the vehicles purchased
	Image	Fuel type	Est.	Notes	Eligibility for the vehicles purchased in 2024 or after	Eligibility for the vehicles purchased in 2023 or before
2022/2024	Image	Fuel type	Est. Price	Notes <u>Product</u>	Eligibility for the vehicles purchased in 2024 or after 2024	Eligibility for the vehicles purchased in 2023 or before 2022 & 2023
2022/2024 Ford F-150	Image	Fuel type	Est. Price	Notes Product details; \$7,500 total IRS	Eligibility for the vehicles purchased in 2024 or after 2024	Eligibility for the vehicles purchased in 2023 or before 2022 & 2023
2022/2024 Ford F-150	Image	Fuel type	Est. Price	Notes Product details; \$7,500 total IRS credit	Eligibility for the vehicles purchased in 2024 or after 2024	Eligibility for the vehicles purchased in 2023 or before 2022 & 2023
2022/2024 Ford F-150	Image	Fuel type	Est. Price	Notes Product details; \$7,500 total IRS	Eligibility for the vehicles purchased in 2024 or after 2024	Eligibility for the vehicles purchased in 2023 or before 2022 & 2023
2022/2024 Ford F-150 Lightning	Image	Fuel type BEV	Est. Price \$62,995	Notes Product details; \$7,500 total IRS credit amount	Eligibility for the vehicles purchased in 2024 or after 2024	Eligibility for the vehicles purchased in 2023 or before 2022 & 2023
2022/2024 Ford F-150	Image	Fuel type	Est. Price	Notes Product details; \$7,500 total IRS credit	Eligibility for the vehicles purchased in 2024 or after 2024	Eligibility for the vehicles purchased in 2023 or before 2022 & 2023
2022/2024 Ford F-150 Lightning	Image	Fuel type BEV	Est. Price \$62,995	Notes Product details; \$7,500 total IRS credit amount Product	Eligibility for the vehicles purchased in 2024 or after 2024	Eligibility for the vehicles purchased in 2023 or before 2022 & 2023
2022/2024 Ford F-150 Lightning	Image	Fuel type BEV	Est. Price \$62,995	Notes Product details; \$7,500 total IRS credit amount Product details; \$0	Eligibility for the vehicles purchased in 2024 or after 2024	Eligibility for the vehicles purchased in 2023 or before 2022 & 2023
2022/2024 Ford F-150 Lightning	Image	Fuel type BEV	Est. Price \$62,995	Notes Product details; \$7,500 total IRS credit amount Product details; \$0 total IRS	Eligibility for the vehicles purchased in 2024 or after 2024	Eligibility for the vehicles purchased in 2023 or before 2022 & 2023

2024 Ford Maverick		PHEV	\$23,920	<u>Product</u> <u>details;</u> \$0 total IRS credit amount		
2024 Rivian <u>RIT Dual</u> <u>Standard</u>		BEV	\$74,650	<u>Product</u> <u>details;</u> \$3,750 total IRS credit amount	2024 model	
2023/2025 Rivian RIT Dual Large		BEV	\$75,500	<u>Product</u> <u>details;</u> \$3,750 total IRS credit amount	2024 & 2025 models	2023 model
2024 GMC EV Hummer Pickup		BEV	\$98,845	<u>Product</u> <u>details;</u> \$0 total IRS credit amount		
			BUSES			
			DOSES			
Vehicle	Image	Fuel type	Est. Price	Notes	IRS Eligibility for the vehicles purchased in 2024 or after	IRS Eligibility for the vehicles purchased in 2023 or before
Vehicle BYD Electric Transit Bus	Image		Est.	Notes Product details	Eligibility for the vehicles purchased in 2024 or	Eligibility for the vehicles purchased in 2023 or
BYD Electric	Image	type	Est. Price <u>Contact</u> <u>BYD</u> for	Product	Eligibility for the vehicles purchased in 2024 or	Eligibility for the vehicles purchased in 2023 or
BYD Electric Transit Bus Gillig Zero Emissions		type BEV	Est. Price	Product details Product	Eligibility for the vehicles purchased in 2024 or	Eligibility for the vehicles purchased in 2023 or

<u>CHARGE</u>			<u>rep</u> for				
<u>NG</u>			pricing				
MEDIUM- AND HEAVY-DUTY CHASSIS & EQUIPMENT							
Vehicle	Image	Fuel type	Est. Price	Notes	IRS Eligibility for the vehicles purchased in 2024 or after	IRS Eligibility for the vehicles purchased in 2023 or before	
<u>Kenworth</u> <u>K270E/K370</u> <u>E</u>		BEV	Contact brett.du arte @pacca r.com for pricing	Available through <u>Sourcewell;</u> <u>Product</u> <u>details;</u> medium- duty vehicles			
<u>Kenworth</u> <u>T680E</u>		BEV	Contact brett.du arte @pacca r.com for pricing	Available through <u>Sourcewell;</u> <u>Product</u> <u>details;</u> for regional haul and drayage			
Lion Electric Lion8		BEV	<u>Contact</u> <u>Lion</u> <u>Electric</u> for pricing	Available through <u>Sourcewell</u> ; a class 8 truck that can be customize d based on use			
Peterbilt 220EV		BEV	Contact <u>Peterbil</u> <u>t.Info</u> (@pacca <u>r.com</u> for pricing <u>General</u> website	Available through <u>Sourcewell</u> ; for pickup & delivery; see their <u>operating</u> <u>costs</u> <u>calculator</u> to compare			

I		1					
			<u>contact</u>	power			
			<u>page</u>	consumpti			
				on & fuel			
				costs			
<u>Peterbilt</u>		BEV	Contact	Available			
79EV			<u>Peterbil</u>	through			
			<u>t.Info</u>	Sourcewell;			
				for regional			
			<u>r.com</u>	haul &			
			for	drayage;			
			pricing	see their			
			pricing	<u>operating</u>			
			Conoral				
			<u>General</u>	<u>costs</u>			
	· · · · ·		<u>website</u>	<u>calculator</u>			
			<u>contact</u>	to			
			page	compare			
				power			
				consumpti			
				on & fuel			
				costs			
<u>alobal</u>		BEV	Contact	Available			
<u>nvironme</u>		OR	<u>cborma</u>	through			
ital		FCEV	<u>nn@</u>	Sourcewell;			
weepers			globals	11 hours of			
<u>14 Electric</u>			weeper.	operational			
weeper			<u>com</u> for	time			
	and the second s		pricing				
			prienty				
			General				
			website				
			contact				
120/20		BEV	<u>page</u> Contact	Available			
<u>Aadvac</u>		DEV					
<u>R50e</u>			<u>gbally@</u>	through			
<u>Compact</u>			<u>exprolin</u>	<u>Sourcewell</u>			
<u>weeper</u>			<u>k.com</u>				
			for				
	Madrac		pricing				
	0						
			<u>General</u>				
			<u>website</u>				
			<u>contact</u>				
			page				
PUBLIC SAFETY VEHICLES							
Vehicle	Image	Fuel	Est. Drice	Notes		IRS Eligibility	
Vehicle	Image		<u>page</u> SAFETY V		IRS Eligibility		

					for the vehicles purchased in 2024 or after	for the vehicles purchased in 2023 or before
2024 Chevy Blazer EV Police Pursuit Vehicle		BEV	Contact <u>GM</u> <u>Evolve</u> for a quote	Product details; 190kW, DC Fast- Charging capable; <u>Specializati</u> on Guide		
Ford Police Interceptor Utility	POLICE	HEV	Contact your local rep for pricing	<u>Product</u> <u>details</u>		

For additional options, see the following resources:

- <u>Sourcewell's complete list of light-duty vehicles</u>
- <u>Sourcewell's list of medium and heavy-duty vehicles</u>
- Creative Bus Sales' Ford Transit Passenger Van information
- U.S. Department of Energy's Alternative Fuel and Advanced Vehicles search
- Contact your preferred local dealer for options for electric or alternative fuel vehicles with competitive quotes
- Popular brands for electric mowers, leaf-blowers, and other equipment: <u>EGO, Greenworks</u>, and <u>Ryobi</u>

To get connected with municipalities that purchase EV and hybrid police vehicles, please contact Sean Greene, Manager, Office of Freight and Clean Transportation at the Delaware Valley Regional Planning Commission at <u>sgreene@dvrpc.org</u>.

For further assistance finding more environmentally friendly vehicle options or if you have questions about the information within this document, please contact the Penn Sustainability Office at <u>sustainability@upenn.edu</u>.

PURCHASING PROCESS

When purchasing a university vehicle, make sure to complete these Procurement Services' guidelines:

- Obtain at least three bids (online quotes are discouraged as better prices can be obtained by contacting dealers directly)
- Have the paperwork signed by Procurement Services
- Register the vehicle with Risk Management

When purchasing through <u>Holman</u>, a fleet management service that handles leasing and purchasing, at least three bids are required. When purchasing via Sourcewell, multiple bids are encouraged to secure the best price but are not required. Regardless of the vehicle's source, if your department would like to choose a higher bid, a justification should be provided.

When purchasing a vehicle, we recommend buyers **utilize the information and resources provided in this guide** to obtain the best vehicle options to help Penn reach zero emissions. Questions regarding the content of this guide can be directed to the Penn Sustainability Office at <u>sustainability@upenn.edu</u>.

For questions about the purchasing process, please contact Procurement Services at <u>sourcing@upenn.edu</u>.

Sourcing Options

When **purchasing from a dealership**, mention that your department is associated with the University of Pennsylvania and is **eligible for COSTARS** pricing. <u>COSTARS</u> is the Commonwealth of Pennsylvania's Cooperative Purchasing Program and offers discounts on items purchased through the cooperative.

If your department does not want to purchase directly through a vehicle dealership, **Holman** may be helpful.

For electric vehicles (EVs), the **Climate Mayors Electric Vehicle Purchasing Collaborative** is the best option. The Collaborative is a partnership between Second Nature, Climate Mayors, and Sourcewell, and has recently opened memberships to universities. The Collaborative's main objective is to decrease the upfront costs for EV procurement.

They also give members access to:

- Leasing options
- Competitively solicited EVs
- Charging infrastructure
- Technical analysis support
- Information for best practices with EV fleets

Vehicles that are currently available through the Collaborative can be found on <u>their website.</u> Sourcewell also provides access to <u>numerous other</u> <u>products</u>.

Penn's point of contact at Sourcewell is Abby Meinke and can be reached via <u>email.</u> Please contact Penn Procurement for Penn's member number.

Vehicle Registration

When your department purchases a new vehicle, it is critical that you **notify Risk Management** so that they can properly insure the vehicle.

When purchasing and registering a new vehicle, please use the following name and address on all vehicle documents:

The Trustees of the University of Pennsylvania 2929 Walnut Street Suite 460 Philadelphia, PA 19104-5099

The following information should be emailed to the Office of Risk Management and Insurance at <u>dofriskmgmt@pobox.upenn.edu</u>:

- Bill of Sale
- MV-1
- Registration (temporary or permanent if initial registration service provided by vendor)
- Name, mailing address, email, and phone number of the person who will be managing and/or responsible for the vehicle
- 26-digit account code for allocation of annual registration expenses

Risk Management can be reached at <u>dofriskmgmt@pobox.upenn.edu</u>, and additional questions can be emailed to <u>Dana D'Amore</u>. Additional information can be found on <u>Risk Management's website</u>.

When your department purchases an electric vehicle, there is an additional step that must be taken. After completing all of the steps detailed above, it is important that you also contact the <u>Penn Tax, Compliance, and Payroll Office</u>, notifying them of the EV purchase. This is necessary for documentation purposes, as well as ensuring that the University receives tax credits for which it is eligible.

POLICIES & FORMS

<u>Risk Management's website</u> summarizes existing vehicle registration, disposition, and driver's safety information.

ADDITIONAL RESOURCES

Charging Stations & Resources

<u>ChargeHub</u> provides information on the types and number of EV charging stations in Philadelphia. They also provide a map of charging locations, including ones on Penn's campus, which can be viewed <u>here</u> (type Philadelphia, PA into the "Search for a location" bar).



<u>PennDOT</u> also provides a map of charging stations which is particularly useful for planning longer trips in Pennsylvania, as it shows designated Alternative Fuel Corridors (AFCs). AFCs are populated with EV charging stations to provide accessible roadways for traveling in an EV.

Currently, all 16 EV charging stations on campus are provided by Blink Charging Co. Campus chargers can be found at the following locations:

- 34th & Chestnut x4 Level 2 Plugs
- 38th & Walnut x4 Level 2 Plugs
- Penn Museum x4 Level 2 Plugs
- Pennovation x4 Level 2 Plugs

If your department would like to purchase and install its own charging stations (Level 1 or Level 2), please reach out to <u>Penn Transportation and</u> <u>Parking</u>. The cost of the project will vary, but funding assistance may be available through the state of Pennsylvania and/or PECO. Please refer to the Funding Quick Guide under **Funding Resources** for more information.

Fleet Certification

<u>CALSTART Sustainable Fleet Accreditation</u> recognizes sustainable fleets by setting objective, meaningful standards and guidelines. This accreditation stems from a partnership between CALSTART and NAFA and performs a rigorous assessment of your fleet's sustainable inventory and practices. There is a focus on collection and organization of data, so documentation is important for fleets interested in this accreditation.

<u>FAQ</u>

Are electric vehicles able to travel as long as or as far as we need it to before running out of battery?

Though the range varies with each vehicle make and model, the average EV has a range of around 250 miles. Select parking lots at Penn host Level 2 electric chargers that reach full charge in four-to-six hours. Fast Chargers (Level 3 chargers) reach full charge in around an hour. There are 104 Fast Chargers in the Philadelphia area, and a map of their locations can be viewed on <u>ChargeHub</u>. In the rare case that a Penn vehicle needs to travel long distances, PennDOT provides a <u>map</u> of charging stations along designated Alternative Fuel Corridors (AFCs). This allows for easier travel planning along EV accessible roadways.

It should be noted that overusing Fast Chargers may reduce the lifespan of the vehicle's battery.

Are electric vehicle alternatives as powerful as gasoline or diesel-powered models?

Electric motors generate 100% of their available torque instantly, enabling them to accelerate faster than gasoline-powered vehicles. Although most EVs are able to deliver equivalent power, they do typically have added weight from their fuel cells, which can cut into their total hauling capacity. For some models, such as the Rivian R1T, this issue has been fixed; it has a hauling capacity of up to 11,000 lbs. This shows that attention to detail is important when purchasing specialized utility vehicles to ensure the vehicle will be able to meet the desired use.

Though EVs aren't currently able to cover every corner of the market, the number and variety of EVs has been expanding and equivalent electric options are expected to emerge steadily.

What if electric models are more expensive?

The cost of most EVs is higher than internal combustion vehicles because of the cost to manufacture their batteries. Market trends show that battery prices are decreasing, which will lead to a lower cost of EVs. Given the Federal government's goal to achieve a 50-52% reduction in emissions by 2030, the market also expects to see more incentives to reduce the cost of EVs. Additionally, there are opportunities for grants, rebates, and tax credits associated with purchasing electric or hybrid vehicles, as shown in the **Funding Resources section of this guide.**

Do electric vehicle batteries present a safety risk?

A <u>2017 report by NHTSA</u> on the safety of lithium-ion batteries, which power battery electric vehicles, states that fires and explosions from lithium-ion batteries are estimated to be comparable or less than those for gasoline or diesel vehicles. In fact, the <u>National Renewable Energy</u> <u>Laboratory</u> stated that though they are sensitive to overheating and overcharging, more than 99% of lithium-ion batteries used for EV energy storage will never have safety issues.

According to the <u>U.S. Department of Energy</u>, electric vehicles are manufactured with insulated high-voltage lines as an extra layer of protection. Additionally, light duty EVs are required to have safety features that deactivate or isolate the electrical system when a collision or short-circuit is detected, eliminating any sort of electrical malfunction that may lead to a fire or explosion.

Are electric vehicles more costly to maintain and repair than vehicles with internal combustion engines?

While EVs can have a higher upfront cost for each maintenance event, they cost less on average to keep running than internal combustion engine vehicles (ICEVs) since they don't need regular oil changes. Additionally, EVs don't have spark plugs, valves, and catalytic converters that tend to fail in ICEVs and need replacement.

The cost to fuel EVs is also lower than it is for ICEVs. As of July 2024, the average Philadelphia commercial electricity rate is \$0.0839/kWh. For the most up-to-date rates, click <u>this link</u>. The average battery electric sedan reaches a full charge of 60kWh and is able to run for about 250 miles per charge, costing about \$5.03 in total. Comparatively, according to the <u>Federal Bureau of Transportation</u> the average 2022 ICEV light duty passenger vehicle in the United States had a fuel economy of 22.8 mpg. In July 2024, gas in Philadelphia cost \$3.58/gallon on average, costing roughly \$39.38 to travel 250 miles (AAA). This indicates the large cost gap between using an EV and an ICEV in the Philadelphia area.

Are the emissions from charging an electric vehicle as bad as internal combustion engine vehicle emissions?

No, the overall carbon footprint for electric vehicles has been shown to be lower than that of internal combustion engines.

Philadelphia's electric grid draws its power from four main categories: nuclear power, coal, and natural gas, and "other" sources. Our region's energy sources have been trending towards an increase in renewable energy sources, especially in wind and solar. This has resulted in an overall decrease in emissions associated with electricity production in Pennsylvania.

In December 2023 Penn's solar <u>Power Purchase Agreement</u> came online. The PPA will provide approximately 70% of the electricity demand of the University of Pennsylvania and the University of Pennsylvania Health System in Greater Philadelphia. The University will purchase the solar electricity from AES, the developer of the solar power system.

Additionally, Penn's emissions have also been decreasing due to shifts towards renewable energy grid sources. Penn's PPA combined with our region's general trends toward more sustainable energy sources will result in Penn's energy being sourced from predominantly renewable sources, decreasing the carbon footprint of campus operations including vehicle charging.

More information can be found in the Achieving Penn's *CSAP 3.0 and* 4.0 Goals under the **Vehicle Types & Impacts** section.

Can we support the infrastructure needed to use electric vehicles?

While Penn has 16 charging stations across campus, the capacity is currently larger than the demand. Additionally, as batteries become cheaper and more EVs populate the roads, the cost of charging stations is estimated to go down. There are also multiple grant and rebate programs for funding EV charging stations, such as the <u>Alternative Fuels Incentive Grant program (AFIG)</u> Due to these factors and rising demand, an increase in charging stations is expected to be seen not just at Penn but across the region, expanding the number of stations available in general.

30

How long does it take to charge an electric car at a charging station?

The 16 chargers on Penn's campus are all Level 2 chargers that plug into a regular outlet and can take three-to-five hours to get up to 80% charged.

Among the chargers Penn has already, do they use the NACS or CCS charging ports?

All charging stations utilized by Penn use a J1772 charging port, which is the smaller top half of the larger CCS plug. Also, because all the Penn chargers are from the Blink Charging Station and they have a plan to provide Dual-Port CCS and NACS Connectors, Penn chargers may have the chance to provide dual port service in the future as we expand our charging infrastructure.

How does the manufacturing process for EV batteries impact their overall carbon emissions?

The manufacturing of EVs is more energy intensive and produces more emissions than manufacturing a conventional car because of the electric vehicles' complex batteries. Lithium-ion battery production requires extracting and refining rare earth metals and is energy intensive because of the high heat and sterile conditions needed. However, increasing the percentage of renewable energy used in plants that produce EV batteries would significantly reduce these emissions. Increased demand for EVs has led to the development of larger, more efficient factories that produce a lower carbon footprint per battery. Even without these improvements in manufacturing, EVs still have a lower lifetime carbon footprint than ICVs. <u>Based on recent European studies</u> of life-cycle emissions of EVs, an average EV produces 50% less life-cycle greenhouse gases over the first 150,000 kilometers (about 93,200 miles) of driving than an internal combustion engine vehicle.

What happens to the batteries of EVs at the end of their useful life?

Currently, it is difficult to recycle most EV batteries. There is no standardized design for EV batteries, and most are not designed with recycling in mind. Some governments are beginning to promote the recycling of EV batteries. China imposed new laws in 2018 that made EV manufacturers responsible for ensuring batteries are recycled, and as a result recycles more lithium-ion batteries then the rest of the world combined. Similarly, the European Union is requiring that at least 50%

of an EV battery's weight be recycled, with that percentage set to increase in the coming years.

In the US, the federal government has yet to tackle EV battery recycling laws, but several states, including California—the nation's largest car market—are exploring setting their own rules. Pennsylvania currently does not have state battery regulations in place. In the US, most EV manufactures can recycle parts of used batteries, but what cannot be recycled goes into the landfill. Tesla reportedly recycles <u>60 percent of the components</u> from its lithium-ion batteries once they've reached end of life.

<u>References</u>

- Information on the Health Effects of Ozone Pollution by the EPA
- <u>Calculator from the Union of Concerned Scientists</u> showing comparisons of emissions from EVs versus internal combustion engines
- <u>EV Battery Degradation Comparison Tool</u> by Geotab
- <u>Case Studies on Fleet Electrification</u> by the Climate Mayors Electrification Coalition
- <u>Electrifying Transportation in Municipalities</u> guide by the Electrification Coalition
- <u>Plug-In Hybrid & Electric Vehicle Research Center</u> at UC Davis
- <u>Electric Vehicle Resource Kit</u> provided by the Delaware Valley Regional Planning Commission

APPENDIX I

Global Warming Potential (GWP) of EVs

In a report published by the <u>European Commission</u> in 2020, a comprehensive look into the overall environmental impact using life cycle assessment (LCA) was conducted. This study covers fuel and electricity production, vehicle production, use and operation, and end-of-life.

The results of this study are measured by global warming impact (GWP) based on emissions. Lower medium vehicles, shown in *Figure 1*, include the following passenger vehicles: class C vehicles (e.g. Ford Taurus) and medium SUVs (e.g. Ford Escape). Urban buses, shown in *Figure 2*, include models that have a single deck and are 12 meters long.

In Figure 1 and Figure 2, the following fuel types are represented:

- ICEV-G gasoline fueled internal combustion engine
- ICEV-D diesel fueled internal combustion engine
- ICEV-CNG compressed natural gas fueled internal combustion engine
- HEV-G gasoline and battery hybrid electric vehicle
- HEV-D diesel and battery hybrid electric vehicle
- PHEV-G gasoline and battery plug-in hybrid electric vehicle
- PHEV-D diesel and battery plug-in hybrid electric vehicle
- FCEV hydrogen fuel cell electric vehicle
- BEV battery electric vehicle

The calculated GWP for 2020, 2030, and 2050 for each fuel type is shown in *Figures 1* and 2. For 2050, the "TECH1.5" scenario reflects projected adjustments in infrastructure, policy, etc. to align with the Paris Agreement and keep global temperature increase to a 1.5°C maximum. The GWP for 2020 and 2030 are in accordance with 2020 baseline conditions.

The results of this study indicate that for both classes of vehicles, **battery** electric vehicles (BEVs) have the lowest overall global warming potential projected over the next several decades.

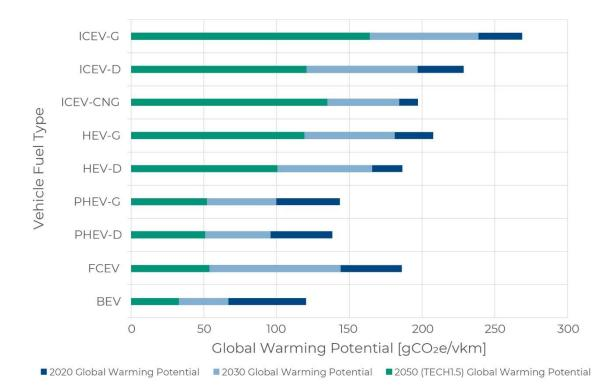


Figure 1. Summary of overall lifecycle GWP impacts for Lower Medium Cars by fuel type (*Determining the environmental impacts of conventional and alternatively fueled vehicles through LCA*, Figure 5.58).

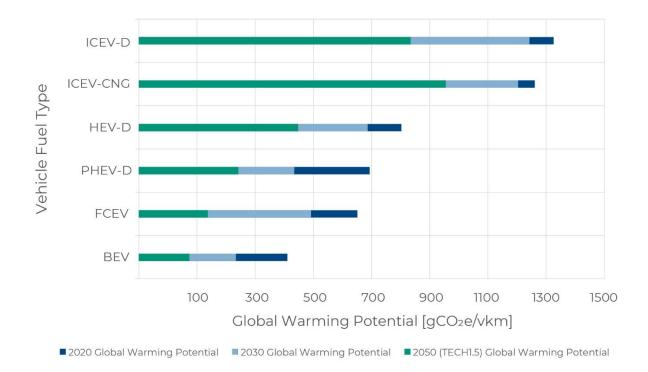


Figure 2. Summary of overall lifecycle GWP impacts for Urban Buses by fuel type (*Determining the environmental impacts of conventional and alternatively fueled vehicles through LCA*, Figure 5.72).

As shown in *Figures 1* and *2*, adjustments in infrastructure and sources of energy over time will result in a significant decrease in the lifecycle emissions of battery electric vehicles and plug-in hybrid electric vehicles compared to internal combustion engine vehicles.

The primary sources of electricity in the state of Pennsylvania are coal, gas, and nuclear power. Shown in *Figure 3.1*, the percentage of coal sourced electricity has decreased while gas sourced electricity has increased between 2004 and 2019. *Figure 3.2* shows a decrease in oil sourced electricity and an increase in renewable power between 2004 and 2019.

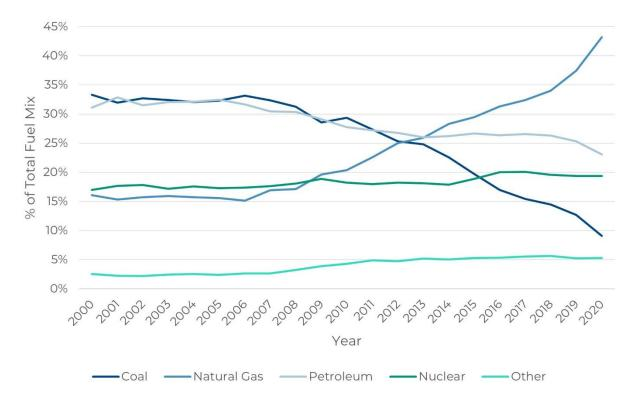


Figure 3.1. Pennsylvania electric grid source trends from 2004-2019 (U.S. Energy Information Administration State Energy Data System).



Figure 3.2. Pennsylvania electric grid source trends from 2004-2019, breakdown of "other" sources shown in *Figure 3.1* (U.S. Energy Information Administration State Energy Data System).

According to data from the EPA, Pennsylvania's carbon dioxide equivalent emissions (CO₂e) have also decreased between 2004 and 2019 and are projected to continue to drop due to the increase in lower emission electricity sources (*Figures 3.1* and *3.2*).

Figure 4 shows the three main electricity sources used in the Pennsylvania, New Jersey, Delaware, and Maryland region: nuclear power, coal, and natural gas. While making up a small percentage of the total amount, the region has been increasing its use of renewable energy, predominantly in wind and solar.

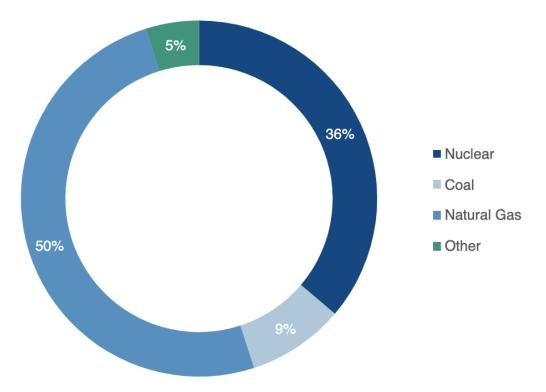


Figure 4. Fuel mix used to generate electricity in the RFCE region (includes Pennsylvania, New Jersey, Delaware, and Maryland) as of 2022 (<u>EPA's Power</u> <u>Profiler, Fuel Mix for RFCE Region</u>).

As mentioned earlier, Penn signed a solar Power Purchase Agreement that is providing approximately 70% of the electricity demand of the University of Pennsylvania and the University of Pennsylvania Health System in Greater Philadelphia. This PPA shifts Penn's electricity to be predominantly sourced from renewable sources. Additionally, as the United States moves towards carbon neutrality, it is expected that clean electricity sources will become more accessible, further lowering the emissions associated with the electricity used to power EVs (as demonstrated in *Figures 1* and *2*'s 2050 TECH 1.5 scenarios).

Overall, the current and projected electricity sources for our area and their associated emissions make EVs highly beneficial for reducing Penn's fleet emissions.

APPENDIX II

EV Selection Quick Guide: For more info, click on the name of each category.

